
Specification

Model		LM55P2A	LM55P2V	
Dimensions		1213.5 129 Unit: mm	1213.5 129 (2) 129 (3) 129 (4) 129 (5) 129 (6) 129 (7) 129 (8) 129 (9) 129 (1) 129	
Dimensions(W x H x D) *1		1213.5x684.3x129mm (47.8x26.9x5.1")	1213.5x684.3x129mm (47.8x26.9x5.1")(TBD)	
Screen surface treatment		Anti-glare (Haze 25%, Hard-coating)		
Mullion size (Total)		B-to-B 3.5mm (Typ.) (A-to-A 3.9mm (Typ.)		
Display resolution		Full HD (1920 x 1080 pixels)		
Viewable image size		55" (H: 1209.6mm, V: 680.4mm)		
Backlight technology		LED (Direct)		
Viewing angle (H /V)		178 deg(CR>10)(Typ.)		
Display orientation		Landscape / Portrait		
Brightness		700cd/m² (Typ., High Bright mode) 500cd/m² (Typ., Standard mode)	500cd/m² (Typ., High Bright mode) (TBD) 350cd/m² (Typ., Standard mode) (TBD)	
Contrast ratio		4,000:1 (Typ)		
Display colors		16.7million		
Input connecors	Video	DVI-D (with HDCP) x1, HDMI x 1, DisplayPort™ (1.2a) x1, D-sub 15 x 1, Composit (BNC Y: shared with component video) x 1, Component (YPbPr) <bnc> x 1</bnc>		
	Audio	-		
	Control	RS-232C x 1, ø3.5mm stereo mini jack x 1, LAN control (RJ-45) x 1 °2		
Output connectors	Video	DVI-D (with HDCP) x1, DisplayPort™ (1.2a) x1,		
	Audio	-		
	Control	RS-232C x 1, ø3.5mm stereo mini jack x 1		
Signal frequency	Analog	H: 15.625/15.734/31.5-91.1KHz, V: 58-85Hz, Pixel clock: 25-165MHz		
	Digital	H: 31.5-91.1KHz, V: 58-85Hz, Pixel clock: 25-165MHz		
OPS *3		Intel®OPS slot x 1		
Power consumption		240W (Typ., High bright mode) 200W (Typ., Standard mode)	170W(Typ.,High bright mode)(TBD) 150W(Typ.,Standard mode)(TBD)	
Voltage range		100-240VAC±10%, 50/60Hz±1Hz		
Weight		32.5kg(72lbs)(TBD)		
Operating environment		5-35°C (41-95°F) 20-80% relative humidity		

- *1 Specifications are design figures only and do not include the space between displays. When using BR-LM1KK, an additional gap of 1mm is required. B-to-B: Bezel-to-Bezel, A-to-A: Active-to-Active
- *2 When using a LAN system for all screens, the Dynamic Brightness balance function may not work.
 *3 OPS is a controller module and slot standard for digital signage produced by Intel® Corporation.
 *4 A power cord is not included with the main unit.

Connector Terminals



OPS slot

- 2 RS-232C connector (D-SUB 9-pin) O DISPLAYPORT in/out
- 3 D-SUB in YPbPr/VIDEO in
- 4 HDMI in **6** DVI-D in



Options





Eco Changes is the Mitsubishi Electric Group's environmental statement, and expresses the Group's stance on environmental management. Through a wide range for a greener tomorrow of businesses, we are helping contribute to the realization of a sustainable society.

MITSUBISHI ELECTRIC CORPORATION

www.MitsubishiElectric.com/bu/displaywall

- Service parts for this product are only stocked for five years after model production is discontinued.

- HDMI, the HDMI logo and High-Definition MultiMedia Interface are trademarks or registered trademarks of HDMI Licensing LLC.
 Intel® is a registered trademark of Intel Corporation in the U.S. and other countries.
 DisplayPort™ is a trademark of the Video Electronics Standards Association, registered in the U.S. and other countries.

- All information contained herein is subject to change without prior notice.

 Other brand, product, and service names are trademarks or registered trademarks of the respective companies.

 Product appearance in this brochure does not imply that Mitsubishi Electric Corporation intends to make it available in all countries where the company and its subsidiaries operate.

 Screen displays of the photographs in this brochure are simulated images only.





LCD Display Wall



LCD Display Wall

[LM55P2A, LM55P2V]









Frame compensation supports up to 25 displays in 5x5 configuration

to avoid image distortion at the seams, ensuring image accuracy

LM55P2A LM55P2V

Full HD (1920 x 1080) 55"(Viewable image size: 1209.6x680.4) Bezel width: 2.3mm(Upper/Left) / 1.2mm(Bottom/Right)

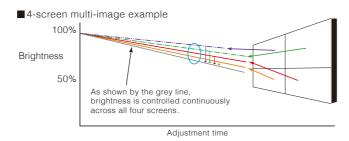
Full high-definition monitor with near-seamless, ultra-thin 3.5mm bezel

Our ultra-thin 3.5mm bezels produce multiple display images that are virtually seamless with gridlines that are almost invisible



Dynamic brightness balance ensures uniformity over the life of your display wall

Mitsubishi Electric pioneered and developed Multi-Vision balancing technology and incorporates in all display walls, ensuring internal sensors and inter-screen communication functions work harmoniously to enable uniform brightness and balanced displays across multiple screens.



Equipped with Intel® OPS Slot

Tiling compatibility with

when spread across multiple screen displays.

frame compensation

LM55P2A and LM55P2V are equipped with an Open Pluggable Specification (OPS) slot. Simply install the optional computer board* to expand the scope of applications. A variety of peripheral equipment can be connected quickly and easily.

* DS280GB1701E-T is product of Advantech, Co., Ltd.





Optional Front-access Wall Mount Bracket

Exclusively designed for Mitsubishi LCD panels, the BR-LM1KK wall mount allows each panel to be easily accessed from the front of the display, making service and maintenance simple in either landscape or portrait installations.

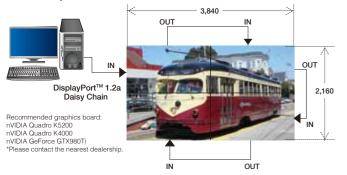


Full HD, LED-backlit LCD Panels with Ultra-narrow Bezel

Commercial-grade LED-backlit panels with high brightness and contrast. The panels also feature a ultra-narrow bezel that minimises image content loss, a critical factor in multi-screen applications.

Achieve 4K Resolution with DisplayPort™ 1.2a through a simple 2x2 configuration

Using DisplayPort[™] 1.2a, easily configure four LM55P2 monitors in a 2x2 format via daisy-chain connection to achieve a 4K display (3,840 x 2,160) with stunning colors and clarity.



Picture-in-Picture feature allows quick access to auxiliary displays through screen layering

Two images can be easily layered and displayed on a single screen, with the sub-display movable to a user-desired location allowing optimal display of both screens.



- *1 Maximum sub-display size possible is 960x540 pixels.
 *2 Image input from HDMI, DVI, D-SUB.DisplayPort™, OPS possible
 *3 Depending on the scaling setting, in some cases there may be n

/////		
HDMI	Display Port	

(Picture-out-of-Picture)





Other Features

- Programmable Scheduling LAN Control
 - - Display Port
- HDBaseT Input Board

· Closed Caption



- PIP,POP and Side-by-side
- Digital Zoom • SDI Connection (Option)
- · Screen-saver · Power-on Delay
- · Remote Control (Option)